

AUTOMATE ALL THE THINGS!

Christopher Gervais - @ergonlogic





Platinum Sponsors





- ★ Veteran open source programmers and sysadmins
- ★ Specializing in Drupol® and 🕰 Ægir
- ★ Experts in end-to-end application lifecycle
- ★ Focus on social enterprises, non-profits, and public sector

Some of our Partnerships







Health Canada



Registered Nurses' Association of Ontario L'Association des infirmières et infirmiers autorisés de l'Ontario





































MAKE R

Corporation des bibliothécaires professionnels du Ouébec

Corporation of Professional Librarians of Quebec



ASSOCIATION CANADIENNE DE SANTÉ PUBLIQUE



Public Works and Government Services Canada



What we'll discuss

A brief history of cloud computing

How did we get into this mess?

How does Ansible support an *infrastructure-as-code* strategy?

Components and modules and providers; oh my!

Principles and Practices of infrastructure-as-code
Why should we care?

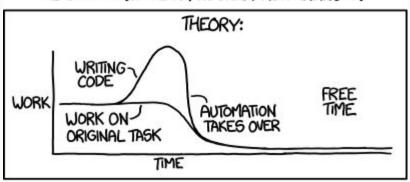
Putting it all together Demo time!

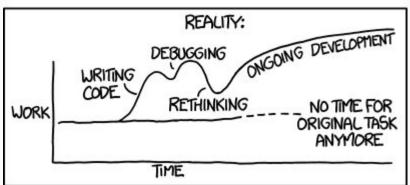


XKCD

... because, somehow, a webcomic provides the most succinct descriptions of the reality of automation.

"I SPEND A LOT OF TIME ON THIS TASK. I SHOULD WRITE A PROGRAM AUTOMATING IT!"







You can never have too much XKCD!

HOW LONG CAN YOU WORK ON MAKING A ROUTINE TASK MORE EFFICIENT BEFORE YOU'RE SPENDING MORE TIME THAN YOU SAVE? (ACROSS FIVE YEARS)

		HOW OFTEN YOU DO THE TASK					
	50/DAY	5/DAY	DAILY	WEEKLY	MONTHLY	YEARLY	
1 SECO		2 HOURS	30 MINUTES	4 MINUTES	1 MINUTE	5 SECONDS	
5 SECON	DS 5 DAYS	12 Hours	2 Hours	21 MINUTES	NINUTES SETUR	25 SECONDS	
30 SECON	DS 4 WEEKS	3 DAYS	12 HOURS	2 Hours	30 MINUTES	2 MINUTES	
HOW 1 MINU	TE 8 WEEKS	6 DAYS	1 DAY	4 HOURS	1 HOUR	5 MINUTES	
TIME 5 MINUT	ES 9 MONTHS	4 WEEKS	6 DAYS	21 HOURS	5 HOURS	25 MINUTES	
SHAVE 30 MINUT	ES	6 MONTHS	5 WEEKS	5 DAYS	1 DAY	2 Hours	
1 HO	JR .	IO MONTHS	2 MONTHS	IO DAYS	2 DAYS	5 HOURS	
6 H00	R5			2 монтня	2 WEEKS	1 DAY	
10	AY				8 WEEKS	5 DAYS	



Automate All the Things!



• Time-sharing

(government/academic)






- Time-sharing (government/academic)
- Mainframes (centralized/institutional)






- Time-sharing (government/academic)
- Mainframes (centralized/institutional)
- Server rooms(distributed/on-premise)



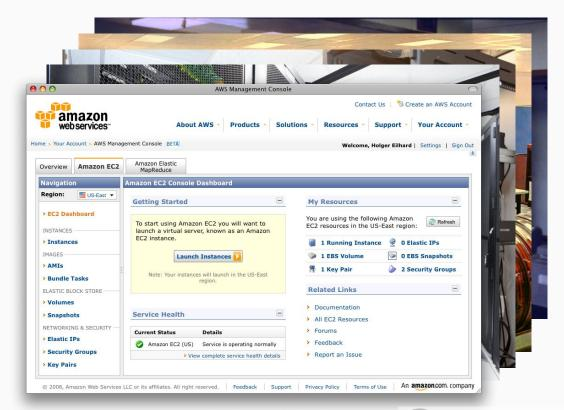


- Time-sharing (government/academic)
- Mainframes (centralized/institutional)
- Server rooms (distributed/on-premise)
- Datacenters(co-location/hosted)





- Time-sharing (government/academic)
- Mainframes (centralized/institutional)
- Server rooms(distributed/on-premise)
- Datacenters (co-location/hosted)
- Cloud (utility computing)





The era of cloud computing

Benefits	Challenges
Scalability	Controlling costs



The era of cloud computing

Benefits	Challenges
Scalability	Controlling costs
Flexibility	Increased complexity



The era of cloud computing

Benefits	Challenges
Scalability	Controlling costs
Flexibility	Increased complexity
Automation	Scarce expertise



Principles and Practices of infrastructure-as-code

Automate All the Things!



Define resources in code

(avoid snowflake servers)

```
name: Create Linode VMs.
# Only create VMs that aren't already in our
# that can be changed after creation are hand
# Ref.: http://docs.ansible.com/ansible/linod
linode:
 name: "{{ item.key }}"
  plan: "{{ item.value.plan | default('1') }}
 datacenter: "{{ item.value.datacenter | def
 distribution: "{{ item.value.distro | defau
  ssh_pub_key: "{{ lookup('file', '~/.ssh/id_
 wait: yes
  state: "{{ item.value.state | default(linod
when: cached_linodes[item.key] is not defined
with_dict: "{{ cloud.linode }}"
```



- Define resources in code (avoid snowflake servers)
- Keep documentation inline (self-documented systems)

```
name: Create Linode VMs.
# Only create VMs that aren't already in our no
# that can be changed after creation are hand@d
# Ref.: http://docs.ansible.com/ansible/linod
linode:
  name: "{{ item.key }}"
  plan: "{{ item.value.plan | default(')
  datacenter: "{{ item.value.datacenter
  distribution: "{{ item.value.distro | defau0_
  ssh_pub_key: "{{ lookup('file', '~/.ssh/id
  wait: yes
  state: "{{ item.value.state | default(linod<sup>ed</sup>
when: cached_linodes[item.key] is not defined
with_dict: "{{ cloud.linode }}"
```



- Define resources in code (avoid snowflake servers)
- Keep documentation inline (self-documented systems)
- Version-control everything (audit trail and reproducible builds)

```
8d93818e4b6a4ade45cb9d2447d939754b6b11e4
Author: Christopher Gervais <chris@ergonlogic.c
       Tue Aug 8 21:18:49 2017 -0400
Date:
                                               and D
   Use a variable to set default Linode plan
                                              (nod
commit 78456f2b573aa59b54ba87e0cc72b00f1d1b5a2a
Author: Christopher Gervais <chris@ergonlogic.c
       Tue Aug 8 21:17:07 2017 -0400
Date:
    Change name key to be more descriptive.
commit 6c519e6e908567fe1d5d39d10edbe9a7e13e25e8
Author: Christopher Gervais <chris@ergonlogic.c
       Tue Aug 8 21:15:20 2017 -0400
Date:
    Initial commit.
```



- Define resources in code (avoid snowflake servers)
- Keep documentation inline (self-documented systems)
- Version-control everything (audit trail and reproducible builds)
- Make small changes
 (easier rollbacks)

```
8d93818e4b6a4ade45cb9d2447d939754b6b11e4
        18e4b6a4ade45cb9d2447d939754b6b11e4
    Christopher Gervais <chris@ergonlogic.com>
    Tue Aug 8 21:18:49 2017 -0400
                                                    and D
                                                   (nod
Use a variable to set default Linode plan (VM siz
—git a/create.yml b/create.yml
  4147637...55e7192 100644
a/create.yml
b/create.yml
 Ref.: http://docs.ansible.com/ansible/linode_mod
 name: "{{ item.name }}"
                             default('1') }}"
 plan: "{{ item.value.plan
 plan: "{{ item.value.plan
                             default(linode plan)
 datacenter: "{{ item.value.datacenter
 distribution: "{{ item.value.distro
```



- Define resources in code (avoid snowflake servers)
- Keep documentation inline (self-documented systems)
- Version-control everything (audit trail and reproducible builds)
- Make small changes (easier rollbacks)
- Test continuously (fail early)

```
commit 8d93818e4b6a4ade45cb9d2447d939754b6b11e4
TASK [Check inventory.]
                                                              and
ok: [localhost]
                                                              (nod
TASK [Assert that neither 'test1' nor 'test2' appear in th
ok: [localhost] => {
   "changed": false,
    "msg": "All assertions passed"
TASK [Query Linode API.] ***************
ok: [localhost]
TASK [Assert that neither 'test1' nor 'test2' appear in than)
ok: [localhost] => {
    "changed": false,
    "msg": "All assertions passed"
```

How does Ansible support an infrastructure-as-code strategy?

Automate All the Things!



How does Ansible support an infrastructure-as-code strategy?

Ansible allows us to define infrastructure components in a simple YAML syntax.

These files can, in turn, be committed into version control, and thus handled as software.

```
name: Create a Linode server.
linode:
  name: linode-test1
  plan: 1
  datacenter: 2
  distribution: 99
  password: 'secureRootPassword'
  private ip: yes
  ssh pub key: 'ssh-rsa qwerty'
  swap: 768
  wait: yes
  wait timeout: 600
  state: present
```



Custom *infrastructure- as-code* configuration
depends on Ansible, roles
and modules, which in turn
depend on various Python
libraries.

Ansible



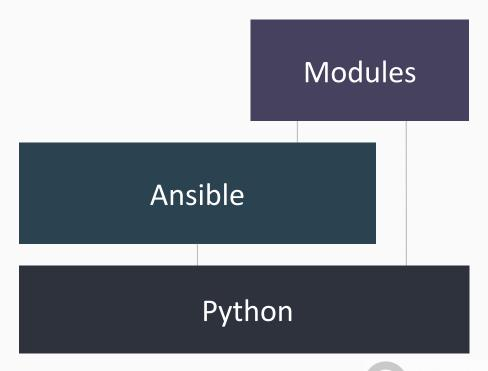
Custom *infrastructure- as-code* configuration
depends on Ansible, roles
and modules, which in turn
depend on various Python
libraries.

Ansible

Python

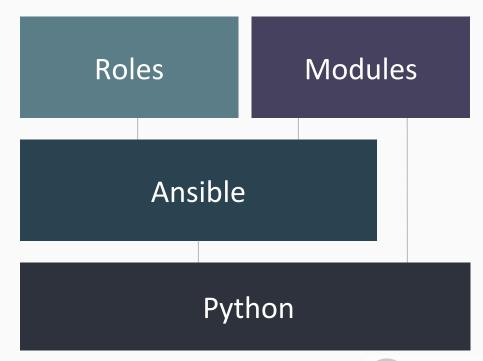


Custom *infrastructure- as-code* configuration
depends on Ansible, roles
and modules, which in turn
depend on various Python
libraries.



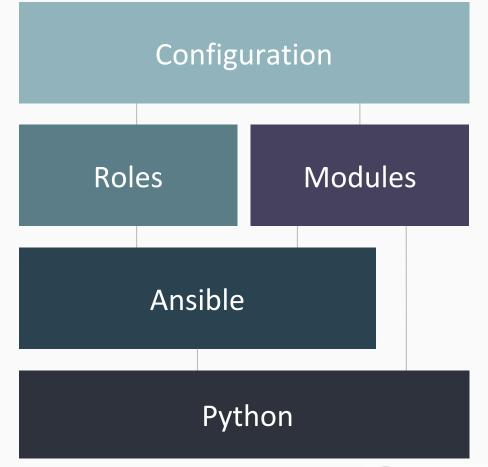


Custom *infrastructure- as-code* configuration
depends on Ansible, roles
and modules, which in turn
depend on various Python
libraries.





Custom *infrastructure- as-code* configuration
depends on Ansible, roles
and modules, which in turn
depend on various Python
libraries.





Providers vs. Modules

What's the difference?

Providers: A cloud provider is (generally) a company that offers components of cloud computing (e.g., laas).

Modules: These task plugins interact with providers' APIs to create and manage various resources.

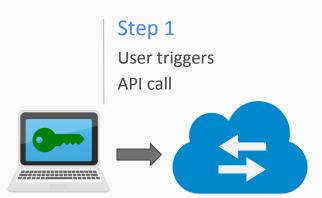
920+

That's how many different cloud modules Ansible supports out-of-the-box. These range across 40+ cloud providers, from Amazon to XenServer.

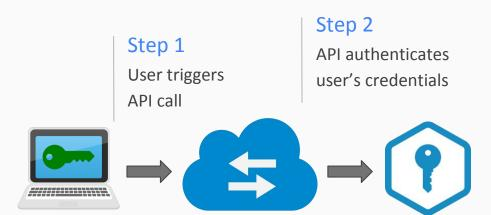




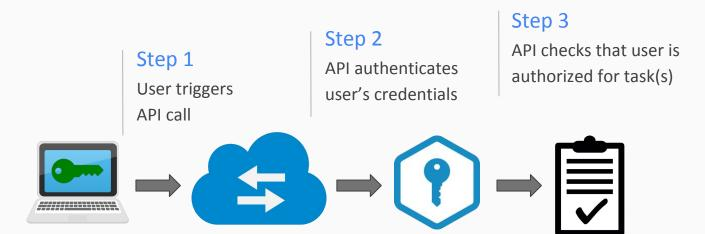




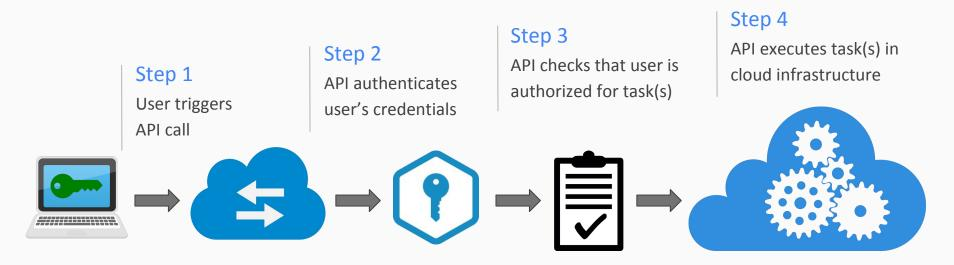














Putting It All Together

Automate All the Things!





QUESTIONS?

Christopher Gervais - @ergonlogic





Platinum Sponsors

